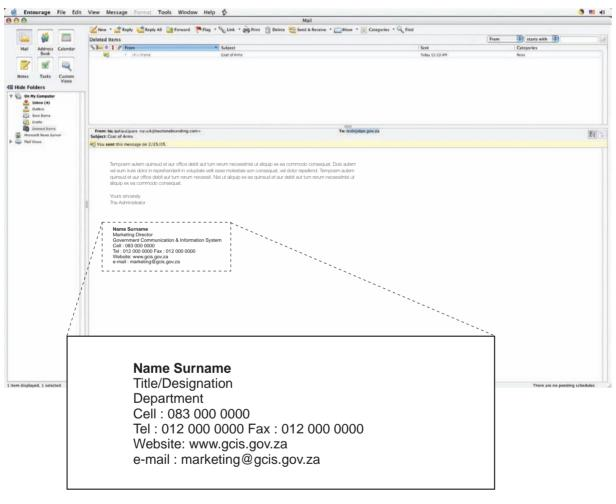


# 4.2 Electronic

## 4.2.1 E-mail signature

Corporate identity manages electronic signature through typographic specification of the sender's signature.



The e-mail signature must be in Arial Regular, black. The person's name must be in Arial Bold.



52

# 4.2 Electronic

## 4.2.2 Website, departmental

Guidelines for website design incorporating South African Government corporate identity.

The following guidelines have been developed to assist in the design of banners for South African Government national department websites in line with the corporate identity:

1. Resolution

The guidelines are for a screen resolution of 800 x 600 pixels. To allow for the scrolling bar the design has been configured on a width of 795 pixels.

2. Margins

The margins (top and left) of all website pages should be set to 0 pixels e.g. in the html code the <body> tag would include <body topmargin="0" leftmargin="0">.

3. Website banner

The guidelines have been devised to assist in establishing the clear space area around the national Coat of Arms and serves as a guide with which to design the banner of a website.

Below is an example of a banner for South African Government national department websites. The blue lines indicate the different sections (boxes) of the banner.

	3.1 Coat of Arms and departmental log	o unit 3.2 Departmental branding	3.3 Flag
	🚰 about:blank - Microsoft Internet Explorer		_ 8 ×
	File Edit View Favorites Tools Help		
	🖛 Back 👻 🤿 👻 🙆 🔘 Search	🖹 Favorites 🛞 Media 🧭 🛃 🍎 🗐 🗐	
	Address 🗃 www.dpe.gov.za		💌 🔗 Go Links »
93 pixels	government communications		
	Department: Government Communication and Infor REPUBLIC OF SOUTH AFRICA	nation System	
	75 pixels ? pixels (to be determined by the name of the	795 pixels – (75 + ? + 150) e department)	150 pixels

795 pixels



### 53

## 4.2 Electronic

### 4.2.2 Website, departmental

### 3.1 Coat of Arms and departmental logo unit

The unit, which includes the Coat of Arms and the departmental logo, should be designed in line with Section 4 on Implementation of the Coat of Arms Corporate Identity Guidelines. Use the proportions as indicated in 4.12.4 and design the unit on a white background

After designing the unit it should be resized so that the height of the unit is now 93 pixels. This would mean that the size of the Coat of Arms itself should be 60x78 pixels (widthxheight) and borders/margins should be 7.5 pixels. The Coat of Arms box (Coat of Arms and borders/margins) will therefore be 75x93 pixels (widthxheight).

The width of the whole unit will depend on the name of the department.

#### 3.2 Departmental branding

In this space the departments are free to implement their own branding e.g. on the Government information website (www.info.gov.za) the branding includes the use of a map and the sign. The width of this box will be determined by the width of the departmental logo as the width will be 795 pixels, minus the Coat of Arms box (75 pixels), departmental logo box (depending on width of name of department) and the flag (150 pixels). The height of this box should be 93 pixels.

#### 3.3 Flag

The flag should be inserted on the right-hand side. The size is 150X93 pixels (widthxheight).




54

## 4.2 Electronic

1

### 4.2.3 Powerpoint presentations



MEDIA APPLICATIONS


\_\_\_\_



55

# 4.2 Electronic

## 4.2.4 CD and CD covers



On the CD or DVD cover the white strip must always be 1/4th in height and be at the bottom. The national Coat of Arms to be placed on the left-hand side. The top part is for your creative artwork.

The CD or DVD label is printed in one colour.

-


\_\_\_\_\_




56

# 4.2 Electronic

4.2.5 Video cassettes and video covers



76mm



An example of how a video cassette and cover will look. The Coat of Arms occupies 1/3rd of the label on the white space indicated. On the cover that space is 1/8th of the entire front.

MEDIA APPLICATIONS

\_\_\_\_

1

\_\_\_\_




57

## 4.2 Electronic

# 4.2.6 Television

End-frame



This is how the end-frame will look on a television screen.

\_\_\_\_

T

\_\_\_\_